

# Washbasin Fit Guide Schmidlin MERO Counter-top Washbasin



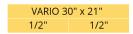


## **Color Coding in this Fit Guide**

The document shows the Schmidlin MERO counter-top standard size SKU numbers paired to third-party vanities. Standard fit = 1/2" overhang (left, front, right) and is marked with a green color. Example, fit key:



For a preferred overhang, custom sizes are possible by ordering a MERO VARIO washbasin. A VARIO product is recommened when the standard product fit is not ideal. These pairings are marked with a yellow color and the recommended size. Example:



(Center-bowl, MERO VARIO counter-top has the SKU number, 2120 - 9999)

If Schmidlin cannot provide a solution for a specific vanity, the pairing will be marked as follows:



BBBB, is the second part of the SKU number and defines different variants (additional options). For the color "white gloss" the BBBB variants are shown below:

# **Order Codes and Standard Variants (AAAA-BBBB)**

Code

**AAAA** = Base Number of Article (product type and dimension)

**BBBB** = Variant Number (combination of different order codes)

#### Order codes for options

**Surface treatment** 

CLEANEFFECT		CE1
Options (washbasins)		Code
1¼" overflow hole	without overflow hole	ОН0
	with overflow hole	OH1
Faucet hole	without faucet hole	FH0
	for single hole faucet	FH1
	for 3-hole faucet (4")	FH2
	for 3-hole faucet (8")	FH3
Soap dispenser hole	position back-left	SDH2
Tissue paper dispenser	position front-right	TPD1

#### Variant Number (BBBB)

variant no	color	over- flow	faucet hole
AAAA -0002	C001	OH1	FH0
-0003	C001	OH1	FH1
-0004	C001	OH1	FH3
-0005	C001	ОН0	FH0
-0006	C001	ОН0	FH1
-0007	C001	ОН0	FH3

A variant number includes a combination of order codes.

Items can be ordered with the above variant number or by listing the order codes. Example:

Product & size	Color	Overflow hole	Faucet hole	Additional Options
(AAAA)	(C)	(OH_)	(FH_)	



### **Fairmont**

### Schmidlin MERO counter-top

Standard = 1/2" Overhang (left, front, right)

<b>22" counter-top dept</b> Jpdated - October 202								< 1/2"	= 1/2"	> 1/2"
Vanity Width	24	4"	30	)"	36	36"		2"	48"	
6				>>.						
Schmidlin MERO	2124	- BBBB	2128 -	BBBB	2100 -	BBBB	2121 -	BBBB	2122 -	- BBBB
Collection	side	front	side	front	side	front	side	front	side	front
Ambassador	1/2"	1/2"	1/2"	1/2"	1/2"	1/2"	1/2"	1/2"	1/2"	flush
Bravo	1/2"	1/2"	1/2"	1/2"	1/2"	1/2"	1/2"	1/2"	1/2"	
Brookings	1/2"	1/2"	1/2"	1/2"	1/2"	1/2"	1/2"	1/2"	1/2"	1/2"
Brookings (VW - wallmount)			1/2"	5/8"	1/2"	5/8"				
Charlottesville	1/2"	1/2"	1/2"	1/2"	1/2"	1/2"	1/2"	1/2"	1/2"	
Framingham	1/2"	1/2"	1/2"	1/2"	5/16"	1/4"	1/2"	1/2"	1/2"	
Grand Central	1/2"	1/2"	1/2"	1/2"	1/2"	1/2"	1/2"	1/2"	1/2"	
Live Edge	1/2"	1/2"	1/2"	1/2"	1/2"	1/2"	1/2"	1/2"	1/2"	
M4	1/2"	1/2"	1/2"	1/2"	1/2"	1/2"	1/2"	1/2"	1/2"	
M4 (VW - wallmount)	1/2"	1/2"	1/2"	1/2"	1/2"	1/2"	1/2"	1/2"	1/2"	
Napa (VH)	1/2"	11/16"	1/2"	11/16"	1/2"	11/16"	1/2"	11/16"	1/2"	11/16
Oakhurst	1/2"	1/2"	1/2"	1/2"	1/2"	1/2"	1/2"	1/2"	1/2"	
River View	1/2"	1/2"	1/2"	1/2"	1/2"	1/2"	1/2"	1/2"	1/2"	
River View (VH)	1/2"	1/2"	1/2"	1/2"	1/2"	1/2"	1/2"	1/2"	1/2"	
Shaker Americana	1/2"	1/2"	1/2"	1/2"	1/2"	1/2"	1/2"	1/2"	1/2"	
Shaker Americana (VH)	1/2"	1/2"	1/2"	1/2"	1/2"	1/2"	1/2"	1/2"	1/2"	1/2"
Shaker Americana (WV)			1/2"	1/8"	1/2"	1/8"				
Smithfield	5/16"	1/2"	5/16"	1/2"	5/16"	1/2"	5/16"	1/2"	5/16"	1/2"
Studio One	1/2"	1/2"	1/2"	1/2"	1/2"	1/2"	1/2"	1/2"	1/2"	1/2"
Toledo	3/8"	1/2"	3/8"	1/2"	3/8"	1/2"	3/8"	1/2"	3/8"	1/2"



### The Furniture Guild

#### Schmidlin MERO counter-top

Standard = 1/2" Overhang (left, front, right)

Jpdated - Octob										
/anity Width	24	4"	3	0"	36	5"	42	2"	48	8" 🦯
			_	~		<u></u>				_
			/。/		/%/	$\langle \cdot \rangle$	/%/		\/\/	$\sim$
		$\rightarrow > <$	<i></i>	$\geq / / <$	( _}</th <th>///</th> <th></th> <th></th> <th></th> <th><i>?///</i></th>	///				<i>?///</i>
		/// `		// `	$\searrow$	// `		// \	<b>\</b> //	
Schmidlin MERO	2124	- BBBB	2120	BBBB	2100 -	DDDD	2121 -	DDDD	2122 -	DDDD
Collection	side	front	side	front	side	front	side	front	side	front
Alton	1/2"	1/2"	1/2"	1/2"	1/2"	1/2"	1/2"	1/2"	1/2"	1/2"
ngolo	1/2"	1/2"	1/2"	1/2"	1/2"	1/2"	1/2"	1/2"	1/2"	
Avalon	1/2"	1/2"	1/2"	1/2"	1/2"	1/2"	1/2"	1/2"	1/2"	
Avant	1/2"	1/2"	1/2"	1/2"	1/2"	1/2"	1/2"	1/2"	1/2"	
Avento	1/2"	1/2"	1/2"	1/2"	1/2"	1/2"	1/2"	1/2"	1/2"	
Barrett	1/2"	1/2"	1/2"	1/2"	1/2"	1/2"	1/2"	1/2"	1/2"	
Brianna	1/2"	1/2"	1/2"	1/2"	1/2"	1/2"	1/2"	1/2"	1/2"	
Thelsea	1/2"	1/2"	1/2"	1/2"	1/2"	1/2"	1/2"	1/2"	1/2"	
Corrado	1/2"	1/2"	1/2"	1/2"	1/2"	1/2"	1/2"	1/2"	1/2"	
dwin	1/2"	1/2"	1/2"	1/2"	1/2"	1/2"	1/2"	1/2"	1/2"	
than	1/2"	1/2"	1/2"	1/2"	1/2"	1/2"	1/2"	1/2"	1/2"	
resco	1/2"	1/2"	1/2"	1/2"	1/2"	1/2"	1/2"	1/2"	1/2"	
iuilder 1	1/2"	1/2"	1/2"	1/2"	1/2"	1/2"	1/2"	1/2"	1/2"	
Guilder 2	1/2"	1/2"	1/2"	1/2"	1/2"	1/2"	1/2"	1/2"	1/2"	
iuilder 3	1/2"	1/2"	1/2"	1/2"	1/2"	1/2"	1/2"	1/2"	1/2"	
lailey	1/2"	1/2"	1/2"	1/2"	1/2"	1/2"	1/2"	1/2"	1/2"	
lannah	1/2"	1/2"	1/2"	1/2"	1/2"	1/2"	1/2"	1/2"	1/2"	
layden	1/2"	1/2"	1/2"	1/2"	1/2"	1/2"	1/2"	1/2"	1/2"	
Henley	1/2"	1/2"	1/2"	1/2"	1/2"	1/2"	1/2"	1/2"	1/2"	
osie	1/2"	1/2"	1/2"	1/2"	1/2"	1/2"	1/2"	1/2"	1/2"	
(aelyn	1/2"	1/2"	1/2"	1/2"	1/2"	1/2"	1/2"	1/2"	1/2"	
ydia	1/2"	1/2"	1/2"	1/2"	1/2"	1/2"	1/2"	1/2"	1/2"	
ylah	1/2"	1/2"	1/2"	1/2"	1/2"	1/2"	1/2"	1/2"	1/2"	
/lelbourne	1/2"	1/2"	1/2"	1/2"	1/2"	1/2"	1/2"	1/2"	1/2"	
Volan	1/2"	1/2"	1/2"	1/2"	1/2"	1/2"	1/2"	1/2"	1/2"	
Paxton	1/2"	1/2"	1/2"	1/2"	1/2"	1/2"	1/2"	1/2"	1/2"	
Revo	1/2"	1/2"	1/2"	1/2"	1/2"	1/2"	1/2"	1/2"	1/2"	
Riva	1/2"	1/2"	1/2"	1/2"	1/2"	1/2"	1/2"	1/2"	1/2"	
liver	1/2"	1/2"	1/2"	1/2"	1/2"	1/2"	1/2"	1/2"	1/2"	
iienna	1/2"	1/2"	1/2"	1/2"	1/2"	1/2"	1/2"	1/2"	1/2"	
iophia	1/2"	1/2"	1/2"	1/2"	1/2"	1/2"	1/2"	1/2"	1/2"	
itella	1/2"	1/2"	1/2"	1/2"	1/2"	1/2"	1/2"	1/2"	1/2"	
itephen	1/2"	1/2"	1/2"	1/2"	1/2"	1/2"	1/2"	1/2"	1/2"	
ydney	1/2"	1/2"	1/2"	1/2"	1/2"	1/2"	1/2"	1/2"	1/2"	
aylor	1/2"	1/2"	1/2"	1/2"	1/2"	1/2"	1/2"	1/2"	1/2"	
empo	1/2"	1/2"	1/2"	1/2"	1/2"	1/2"	1/2"	1/2"	1/2"	
homas	1/2"	1/2"	1/2"	1/2"	1/2"	1/2"	1/2"	1/2"	1/2"	
ouro	1/2"	1/2"	1/2"	1/2"	1/2"	1/2"	1/2"	1/2"	1/2"	
urino	1/2"	1/2"	1/2"	1/2"	1/2"	1/2"	1/2"	1/2"	1/2"	
'aughan	1/2"	1/2"	1/2"	1/2"	1/2"	1/2"	1/2"	1/2"	1/2"	
erso Short	1/2"	1/2"	1/2"	1/2"	1/2"	1/2"	1/2"	1/2"	1/2"	
erso Tall	1/2"	1/2"	1/2"	1/2"	1/2"	1/2"	1/2"	1/2"	1/2"	
Vinston	1/2"	1/2"	1/2"	1/2"	1/2"	1/2"	1/2"	1/2"	1/2"	

Zoe



### The Furniture Guild

#### Schmidlin MERO counter-top

Standard = 1/2" Overhang (left, front, right)

Jpdated - April 20 Vanity Width		24"		O"	3	6"	4	2"	4	8"
										/ \
							/。/		>/%	
	/%/		/%/	$\langle \rangle \rangle$	/%/	\) //	\\ \\ \\ \\ \\ \\ \\ \\ \\ \\ \\ \\ \\	`> <i>///</i>	// //	///
				/// 🤇		/// 🤇		"// 🤇		
Schmidlin MERO	2116	- BBBB	2105 -	BBBB	2126	2126 - BBBB		BBBB	2123 -	BBBB
Collection	side	front	side	front	side	front	side	front	side	front
lton	1/2"	1"	1/2"	1"	1/2"	1"	1/2"	1"	1/2"	1"
Angolo	1/2"	1"	1/2"	1"	1/2"	1"	1/2"	1"	1/2"	1"
Avalon	1/2"	1"	1/2"	1"	1/2"	1"	1/2"	1"	1/2"	1"
lvant	1/2"	1"	1/2"	1"	1/2"	1"	1/2"	1"	1/2"	
Avento	1/2"	1"	1/2"	1"	1/2"	1"	1/2"	1"	1/2"	
arrett	1/2"	1"	1/2"	1"	1/2"	1"	1/2"	1"	1/2"	
Brianna	1/2"	1"	1/2"	1"	1/2"	1"	1/2"	1"	1/2"	
helsea	1/2"	1"	1/2"	1"	1/2"	1"	1/2"	1"	1/2"	
orrado	1/2"	1"	1/2"	1"	1/2"	1"	1/2"	1"	1/2"	
dwin	1/2"	1"	1/2"	1"	1/2"	1"	1/2"	1"	1/2"	
than	1/2"	1"	1/2"	1"	1/2"	1"	1/2"	1"	1/2"	
resco	1/2"	1"	1/2"	1"	1/2"	1"	1/2"	1"	1/2"	
uilder 1	1/2"	1"	1/2"	1"	1/2"	1"	1/2"	1"	1/2"	
iuilder 2	1/2"	1"	1/2"	1"	1/2"	1"	1/2"	1"	1/2"	
Guilder 3	1/2"	1"	1/2"	1"	1/2"	1"	1/2"	1"	1/2"	
ailey	1/2"	1" 1"	1/2"	1"	1/2"	1"	1/2"	1"	1/2"	
lannah	1/2"	1"	1/2"	1"	1/2"	1"	1/2"	1" 1"	1/2"	
layden	1/2"	1"	1/2"	1"	1/2"	1"	1/2"	1"	1/2"	
lenley	1/2"	1"	1/2"	1"	1/2"	1"	1/2"	1"	1/2"	
aelyn	1/2"	1"	1/2"	1"	1/2"	1"	1/2"	1"	1/2"	
ydia	1/2"	1"	1/2"	1"	1/2"	1"	1/2"	1"	1/2"	
ylah	1/2"	1"	1/2"	1"	1/2"	1"	1/2"	1"	1/2"	
Melbourne	1/2"	1"	1/2"	1"	1/2"	1"	1/2"	1"	1/2"	
Iolan	1/2"	1"	1/2"	1"	1/2"	1"	1/2"	1"	1/2"	
axton	1/2"	1"	1/2"	1"	1/2"	1"	1/2"	1"	1/2"	
evo	1/2"	1"	1/2"	1"	1/2"	1"	1/2"	1"	1/2"	
iva	1/2"	1"	1/2"	1"	1/2"	1"	1/2"	1"	1/2"	
iver	1/2"	1"	1/2"	1"	1/2"	1"	1/2"	1"	1/2"	
ienna	1/2"	1"	1/2"	1"	1/2"	1"	1/2"	1"	1/2"	
ophia	1/2"	1"	1/2"	1"	1/2"	1"	1/2"	1"	1/2"	
tella	1/2"	1"	1/2"	1"	1/2"	1"	1/2"	1"	1/2"	
tephen	1/2"	1"	1/2"	1"	1/2"	1"	1/2"	1"	1/2"	
ydney	1/2"	1"	1/2"	1"	1/2"	1"	1/2"	1"	1/2"	1"
aylor	1/2"	1"	1/2"	1"	1/2"	1"	1/2"	1"	1/2"	1"
empo	1/2"	1"	1/2"	1"	1/2"	1"	1/2"	1"	1/2"	1"
nomas	1/2"	1"	1/2"	1"	1/2"	1"	1/2"	1"	1/2"	1"
ouro	1/2"	1"	1/2"	1"	1/2"	1"	1/2"	1"	1/2"	1"
ırino	1/2"	1"	1/2"	1"	1/2"	1"	1/2"	1"	1/2"	1"
aughan	1/2"	1"	1/2"	1"	1/2"	1"	1/2"	1"	1/2"	1"
erso Short	1/2"	1"	1/2"	1"	1/2"	1"	1/2"	1"	1/2"	
erso Tall	1/2"	1"	1/2"	1"	1/2"	1"	1/2"	1"	1/2"	
inston	1/2"	1"	1/2"	1"	1/2"	1"	1/2"	1"	1/2"	
Verso Tall Winston										

Schmidlin cannot be held accountable for any technical errors and reserves the right to make revisions without notice. All measurements are approximate. We do not guarantee the tolerance accepted by external manufacturers. Washbasin Fit Guide does not apply to bow front or curved units, diagonal units, or units with top drawers that inhibit plumbing access. All dimensions should be reviewed before purchase, including interior dimensions.

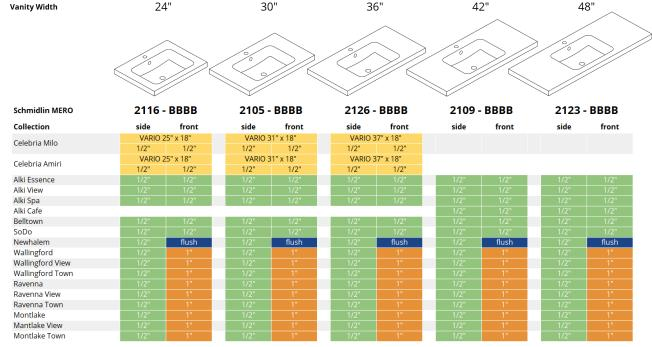


### Strasser

#### **Schmidlin MERO counter-top** Standard = 1/2" Overhang (left, front, right)

22" counter-top depth Updated - February 2023 24" 30" 36" 42" 48" Vanity Width 2124 - BBBB 2128 - BBBB Schmidlin MERO 2100 - BBBB 2121 - BBBB 2122 - BBBB Collection side side front side front side front side front front VARIO 25" VARIO 31 x 21" VARIO 37 x 21' x 21' Celebria Milo 1/2" 1/2' 1/2' 1/2' 1/2" 1/2' VARIO 25" x 21" VARIO 31" x 21" VARIO 37" x 21" Celebria Amiri 1/2" 1/2" 1/2' 1/2" 1/2' 1/2" Alki Essence Alki View Alki Spa Alki Cafe Belltown SoDo Newhalem Wallingford Wallingford View Wallingford Town Ravenna Ravenna View Ravenna Town Montlake Mantlake View Montlake Town

# **19" counter-top depth** Updated - February 2023





### Madeli

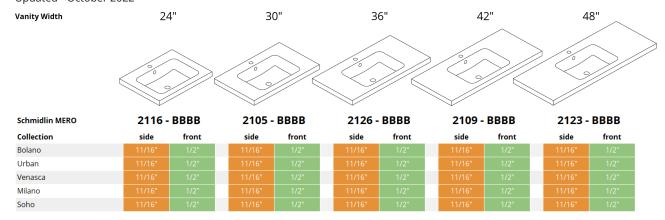
### Schmidlin MERO counter-top

Standard = 1/2" Overhang (left, front, right)

<b>22" counter-top d</b> Updated - October								< 1/2"	= 1/2"	> 1/2"	
Vanity Width	24	4"	30	)"	36	36"		2"	48"		
Schmidlin MERO	2124 -	BBBB	2128 -	вввв	2100 -	вввв	2121 -	BBBB	2122 -	BBBB	
Collection	side	front	side	front	side	front	side	front	side	front	
Cube	VARIO 23 flush	5/8" x 22" flush	VARIO 29	5/8" x 22" flush	VARIO 35 flush	5/8" x 22" flush	VARIO 41 flush	5/8" x 22" flush	VARIO 47 flush	5/8" x 22" flush	
Villa	11/16"	flush	11/16"	flush	11/16"	flush	11/16"	flush	11/16"	flush	
Encore	11/16"	flush	11/16"	flush	11/16"	flush	11/16"	flush	11/16"	flush	
Estate	11/16"	flush	11/16"	flush	11/16"	flush	11/16"	flush	11/16"	flush	
Matua	VARIO 23	5/8" x 22"	VARIO 29	5/8" x 22"	VARIO 35	5/8" x 22"	VARIO 41	5/8" x 22"	VARIO 47 5/8" x 22"		
Metro	flush	flush	flush	flush	flush	flush	flush	flush	flush	flush	
Retro	11/16"	flush	11/16"	flush	11/16"	flush	11/16"	flush	11/16"	flush	
Silhouette	11/16"	flush	11/16"	flush	11/16"	flush	11/16"	flush			
Vicenza	11/16"	flush	11/16"	flush	11/16"	flush	11/16"	flush	11/16"	flush	

### 19" counter-top depth

Updated - October 2022





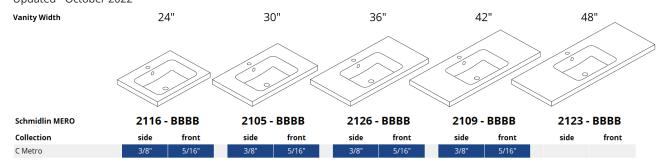
# Wetstyle

#### Schmidlin MERO counter-top

Standard = 1/2" Overhang (left, front, right)



# **19" counter-top depth** Updated - October 2022





### **Bertch**

# **Schmidlin MERO counter-top** Standard = 1/2" Overhang (left, front, right)

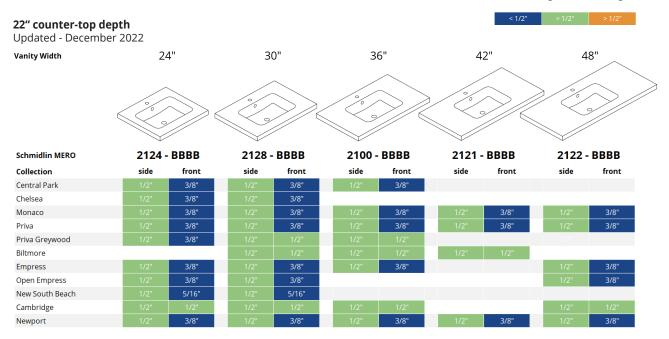
<b>19" &amp; 22" counter-t</b> Updated - October 2								< 1/2"	= 1/2"	> 1/2"		
Vanity Width	2	24"		)"	36	5"	4	42"		48"		
				000000000000000000000000000000000000000		Co C			000000000000000000000000000000000000000			
Schmidlin MERO 19"	2116 -	- BBBB	2105 -	BBBB	2126 -	BBBB	2109 -	BBBB	2123 -	BBBB		
Schmidlin MERO 22"	2124 -	- BBBB	2128 -	BBBB	2100 - BBBB		2121 -	BBBB	2122 - BBBB			
Collection	side	front	side	front	side	front	side	front	side	front		
Alden	1/2"	1"	1/2"	1"	1/2"	1"	1/2"	1"	1/2"	1"		
Centennial	1/2"	1"	1/2"	1"	1/2"	1"	1/2"	1"	1/2"	1"		
Craftwood	1/2"	1"	1/2"	1"	1/2"	1"	1/2"	1"	1/2"	1"		
Edgewood	1/2"	1"	1/2"	1"	1/2"	1"	1/2"	1"	1/2"	1"		
Harper	1/2"	1"	1/2"	1"	1/2"	1"	1/2"	1"	1/2"	1"		
Kingston	1/2"	1"	1/2"	1"	1/2"	1"	1/2"	1"	1/2"	1"		
Marcus	1/2"	1"	1/2"	1"	1/2"	1"	1/2"	1"	1/2"	1"		
Melrose	1/2"	1"	1/2"	1"	1/2"	1"	1/2"	1"	1/2"	1"		
Northbrook	1/2"	1"	1/2"	1"	1/2"	1"	1/2"	1"	1/2"	1"		
Osage	1/2"	1"	1/2"	1"	1/2"	1"	1/2"	1"	1/2"	1"		
Portland	1/2"	1"	1/2"	1"	1/2"	1"	1/2"	1"	1/2"	1"		
Quebec	1/2"	1"	1/2"	1"	1/2"	1"	1/2"	1"	1/2"	1"		
Riverside	1/2"	1"	1/2"	1"	1/2"	1"	1/2"	1"	1/2"	1"		
Villager	1/2"	1"	1/2"	1"	1/2"	1"	1/2"	1"	1/2"	1"		
Brooklyn	1/2"	1"	1/2"	1"	1/2"	1"	1/2"	1"	1/2"	1"		
Monaco	1/2"	1"	1/2"	1"	1/2"	1"	1/2"	1"	1/2"	1"		
Taylor	1/2"	1"	1/2"	1"	1/2"	1"	1/2"	1"	1/2"	1"		
Woodbury	1/2"	1"	1/2"	1"	1/2"	1"	1/2"	1"	1/2"	1"		
Avery	1/2"	1"	1/2"	1"	1/2"	1"	1/2"	1"	1/2"	1"		
Interlude	1/2"	1"	1/2"	1"	1/2"	1"	1/2"	1"	1/2"	1"		
Joss	1/2"	1"	1/2"	1"	1/2"	1"	1/2"	1"	1/2"	1"		
Ridley	1/2"	1"	1/2"	1"	1/2"	1"	1/2"	1"	1/2"	1"		
Sullivan	1/2"	1"	1/2"	1"	1/2"	1"	1/2"	1"	1/2"	1"		
Osage	1/2"	1"	1/2"	1"	1/2"	1"	1/2"	1"	1/2"	1"		
Riverside	1/2"	1"	1/2"	1"	1/2"	1"	1/2"	1"	1/2"	1"		



# **Empire Industries, Inc**

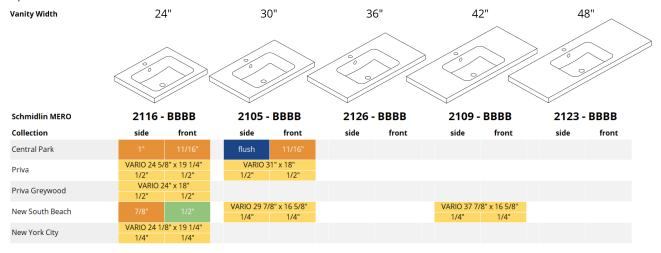
#### Schmidlin MERO counter-top

Standard = 1/2" Overhang (left, front, right)



#### 19" counter-top depth

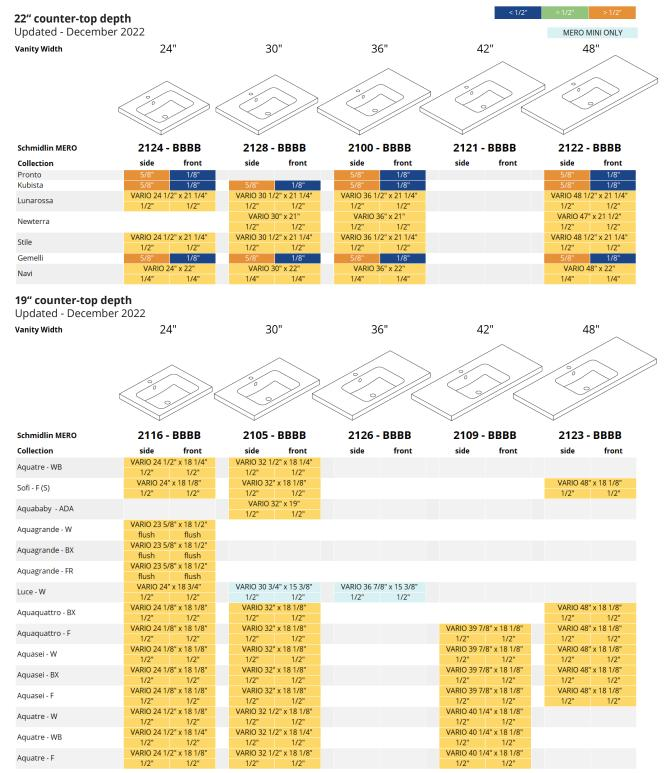
Updated - December 2022





### Lacava

#### **Schmidlin MERO counter-top** Standard = 1/2" Overhang (left, front, right)



Please reference our price list for additional option codes to complete the article number.

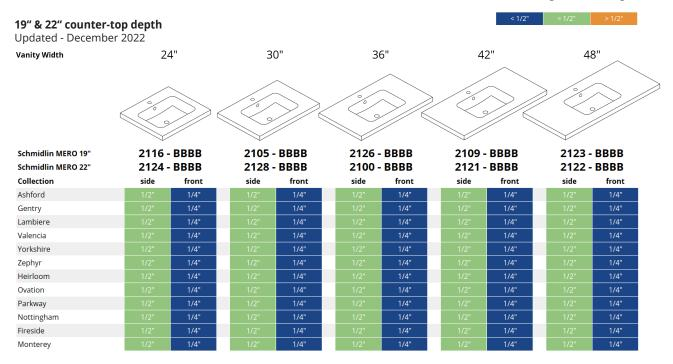
Schmidlin cannot be held accountable for any technical errors and reserves the right to make revisions without notice. All measurements are approximate. We do not guarantee the tolerance accepted by external manufacturers. Washbasin Fit Guide does not apply to bow front or curved units, diagonal units, or units with top drawers that inhibit plumbing access. All dimensions should be reviewed before purchase, including interior dimensions.



# **Woodpro Cabinetry**

#### Schmidlin MERO counter-top

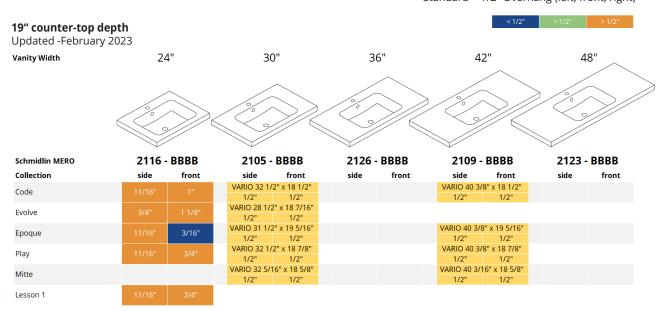
Standard = 1/2" Overhang (left, front, right)



### Sonia

#### Schmidlin MERO counter-top

Standard = 1/2" Overhang (left, front, right)

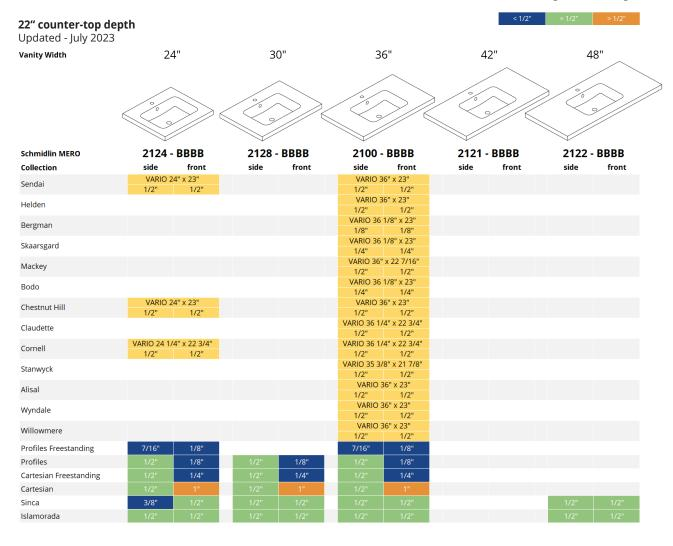




### Robern

#### Schmidlin MERO counter-top

Standard = 1/2" Overhang (left, front, right)



#### 19" counter-top depth

Updated - July 2023 42" 48" Vanity Width 24" 30" 36" 2123 - BBBB Schmidlin MERO 2116 - BBBB 2105 - BBBB 2126 - BBBB 2109 - BBBB Collection side side front side side side front front front front Profiles 1/8' Cartesian



### **Badenhaus**

#### Schmidlin MERO counter-top

Standard = 1/2" Overhang (left, front, right)

<b>19" counter-top de</b> Updated - April 202	<b>epth</b> 3							< 1/2"	= 1/2"	> 1/2"	
Vanity Width	2	4"	30	O"	36"		4	2"	48"		
Schmidlin MERO	2116 -	ВВВВ	2105 -	BBBB	2126	- BBBB	2109 -	BBBB	2123	- BBBB	
Collection	side	front	side	front	side	front	side	front	side	front	
Premium	VARIO 21" 5/8"	x 17 15/16" 5/8"	VARIO 28 9/1 1/2"	6" x 17 13/16" 1/2"	VARIO 36 7/1 1/2"	6" x 17 13/16" 1/2"			VARIO 48 1/4	4" x 17 13/16" 1/2"	
4072	5/0	5/6	VARIO 28 9/		1/2	1/2	VARIO 42 5/	16" x 18 1/4"	1/2	1/2	
1973			1/2"	1/2"			1/2"	1/2"			
Tiffany	11/16"	7/8"	15/16"	7/8"			VARIO 40 3 1/2"	/8" x 18 5/8" 1/2"	7/8"		
Urban	11/16"	7/8"	15/16"	7/8"					7/8"		
Space		" x 18 3/8"				/16" x 18 1/4"					
	5/8"	5/8"			1/2"	1/2"					
Qubo	11/16"	7/8"									
Bellagio			VARIO 28 9/ 1/2"	16" x 18 1/4" 1/2"			VARIO 42 5/	16" x 18 1/4" 1/2"			
Avril											
Miami							VARIO 40 3 1/2"	/8" x 18 5/8" 1/2"			
America	11/16"	7/8"			3/4"	7/8"			7/8"	7/8"	





 $\ensuremath{\, riangle\,}$  www.schmidlinusa.com

© 2024, V9 Schmidlin USA Inc.