Schmidlin

Material

• Glazed titanium steel

Features

- ANTIGLISS included
- Integrated tile flanges
- Option made to measure

Compatible drain fittings

- Geberit offset, ABS 151.602.21.1 (polished chrome)
- Geberit offset, PP 150.183.00.1 (rough-in unit)
- Geberit offset, brass 151.450.00.1 (rough-in unit)
- Mountain Plumbing offset, brass BDR20SBR22/FFF (cable drive)
- Mountain Plumbing offset, ABS BWO40S22A2/FFF (cable drive)
- Mountain Plumbing offset, PVC BWO40S22P2/FFF (cable drive)
- OS&B direct, brass 307DQ-25FFF (clicker)
- OS&B offset, PVC 5100QK-FFF (clicker)

Schmidlin NORM

70 x 32 x 17 ³/₄ inch Article No: 2184-0005







Variant no	Color	Tile flange	
2184-0002	C1 white gloss	TF00 no tile flange	
2184-0003	C1 white gloss	TF01 Tile flange on 3 sides, drain left	\cdot
2184-0004	C1 white gloss	TF02 Tile flange on 3 sides, drain right	
2184-0005	C1 white gloss	TF03 Tile flanges left / back, drain left	•
2184-0006	C1 white gloss	TF04 Tile flanges right / back, drain right	•

Colors

- C058 White matte
- C___ Color class C, D



↗ color list

Options

- CE1 CLEANEFFECT
- HC2 Handle CONTURA
- HS2 Handle SAFE
- Special length / width -1"/+2"



Accessories

101196

Schmidlin ELEMENT, magnetic candle holder Schmidlin RELAX bathtub pillow, black, 1 piece Schmidlin 2-corner tape-flange, 155" (4m) Schmidlin adjustable installation feet (4 pieces) Schmidlin mounting angle for tile flange (SIA 181), 4 pieces

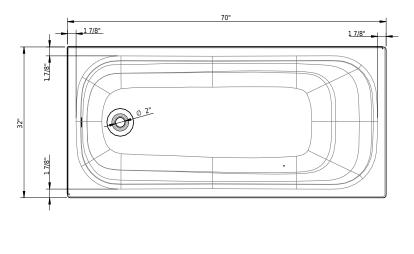
09/18/2025 Subject to technical changes.

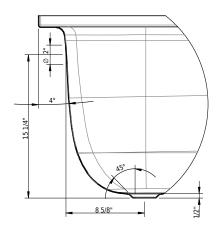


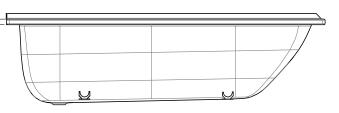


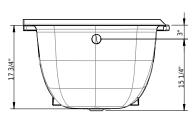
Schmidlin NORM

70 x 32 x 17 ¾ inch Article No: 2184-0005









Technical Information

1/8"

↗ Installation Instructions

Standards / Codes

- This product complies with
- ASME A112.19.1 / CSA B45.2
- ASTM F462
- ADA



Meets the americans with disabilities act guidelines and ANSI A117.1 requirements for accessibility and usability check local code. Install with seat at head end.

corner 126 lbs 13 3/4" 65 gal 2" 2"

Notes

- Left hand outlet shown
- Bath faucet not included
- Refer to installation instructions
- We recommend the use of Schmidlin adjustable installation feet

Important: Dimensions of fixtures are nominal and may vary within the range tolerances established by ANSI standard A112.19.4. These measurements are subject to change or cancellation. No responsibility is assumed for use of superseded or voided leaflet.

09/18/2025 Subject to technical changes.

individually swiss made 🗗