

# Schmidlin ARIA20

66 x 32 x 20 inch Article No: 2518-0003

### Material

• Glazed titanium steel

#### **Features**

• ANTIGLISS included

# Compatible drain fittings

- Geberit offset, PP 150.183.00.1 (rough-in unit)
- Mountain Plumbing offset, brass BDR20SBR45/FFF (cable drive)
- OS&B direct, brass 307DQ-30FFF (clicker)
- OS&B offset, brass 314Q15-20FFF (clicker)
- OS&B offset, ABS 6040QK-FFF (clicker)
- OS&B offset, PVC 5150QK-FFF (clicker)



Variant no	Color	Tile flange	
2518-0002	C1 white gloss	TF00 no tile flange	
2518-0003	C1 white gloss	TF01 Tile flange on 3 sides, drain left	•
2518-0005	C1 white gloss	TF03 Tile flanges left / back, drain left	•
2518-0006	C1 white gloss	TF04 Tile flanges right / back, drain right	$\overline{}$

Colors Accessories

COFO	1 4 /1 1/	
(1)58	White	matte





→ color list

# **Options**

☐ CE1 CLEANEFFECT

☐ HS1 Handle SAFE

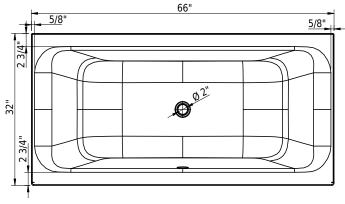
08/28/2025 Subject to technical changes.

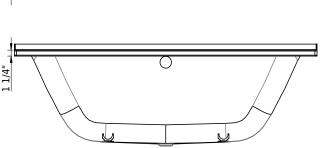


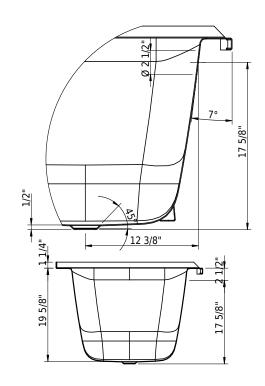


66 x 32 x 20 inch

Article No: 2518-0003







### **Technical Information**

Installation location corner
Weight without water 113 lbs
Water depth to overflow 15 7/8"
Max. water capacity to overflow
Drain opening 2"
Overflow hole diameter 2 1/2"



↗ Installation Instructions

# Standards / Codes

- This product complies with
- ASME A112.19.1 / CSA B45.2
- ASTM F462
- ADA

### Notes

- Bath faucet not included
- Refer to installation instructions
- We recommend the use of Schmidlin INFINITY bathtub installation system

**Important:** Dimensions of fixtures are nominal and may vary within the range tolerances established by ANSI standard A112.19.4. These measurements are subject to change or cancellation. No responsibility is assumed for use of superseded or voided leaflet.

08/28/2025 Subject to technical changes.