

Schmidlin ARIA20

66 x 32 x 20 inch Article No: 2518-0005

Material

• Glazed titanium steel

Features

• ANTIGLISS included

Compatible drain fittings

- Geberit offset, PP 150.183.00.1 (rough-in unit)
- Mountain Plumbing offset, brass BDR20SBR45/FFF (cable drive)
- OS&B direct, brass 307DQ-30FFF (clicker)
- OS&B offset, brass 314Q15-20FFF (clicker)
- OS&B offset, ABS 6040QK-FFF (clicker)
- OS&B offset, PVC 5150QK-FFF (clicker)



| Variant no | Color | Tile flange | |
|------------|----------------|---|---|
| 2518-0002 | C1 white gloss | TF00 no tile flange | |
| 2518-0003 | C1 white gloss | TF01 Tile flange on 3 sides, drain left | • |
| 2518-0005 | C1 white gloss | TF03 Tile flanges left / back, drain left | • |
| 2518-0006 | C1 white gloss | TF04 Tile flanges right / back, drain right | • |

Colors Accessories

| _ | | | |
|---|--------|------------|-------|
| | 00 = 0 | 3 6 71 3 . | |
| | | | matte |
| | | | |

C__ Color class C, D



→ color list

Options

CE1 CLEANEFFECT

☐ HS1 Handle SAFE

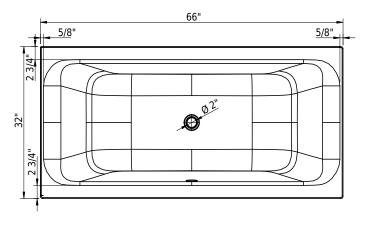
08/28/2025 Subject to technical changes.

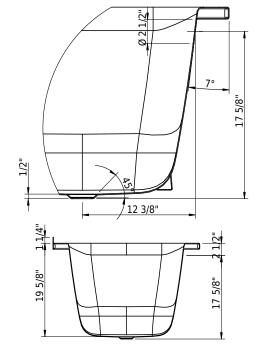


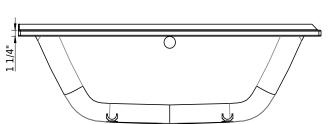


66 x 32 x 20 inch

Article No: 2518-0005







Technical Information

Installation location corner
Weight without water 113 lbs
Water depth to overflow 15 7/8"
Max. water capacity to overflow

Drain opening 2"
Overflow hole diameter 2 1/2"



↗ Installation Instructions

Standards / Codes

- This product complies with
- ASME A112.19.1 / CSA B45.2
- ASTM F462
- ADA

Notes

- Bath faucet not included
- Refer to installation instructions
- We recommend the use of Schmidlin INFINITY bathtub installation system

Important: Dimensions of fixtures are nominal and may vary within the range tolerances established by ANSI standard A112.19.4. These measurements are subject to change or cancellation. No responsibility is assumed for use of superseded or voided leaflet.

08/28/2025 Subject to technical changes.